

SANTA MONICA-MALIBU UNIFIED SCHOOL DISTRICT

LCAP Parent Advisory Committee


Sam Koshy, Director, Assessment, Research & Evaluation Dr. Freda Rossi, Coordinator, Family Engagement February 14, 2019



Agenda


Welcome

- Community Circle
- SMMUSD Q2 Lead Data
 - Highlights and Stretches
- Review of Goals, Actions and Services
 - Possible Adjustments and/or Next Steps
- Adjournment



Circle Guidelines

- Respect the "talking piece"
- Speak from the heart
- Listen from the heart
- Say just enough
- Confidentiality



Community Agreements

- Respect
- Speak for myself
- Be present
- Take space, make space
- Intent & Impact
- Personal Responsibility
- Check-in before you check-out
- Leave it better than I found it
- Finish strong
- Assume good intentions



Community Circle

- How are you feeling today?
- What is one way you express love?



SANTA MONICA-MALIBU UNIFIED SCHOOL DISTRICT

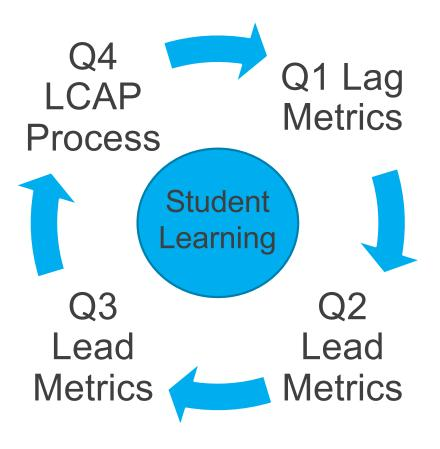
Q2: Lead Metrics/Indicators


2018-19 LCAP Goals

- G1: All graduates are socially just and ready for college and careers
- G2: English Learners will become proficient in English while engaging in a rigorous, culturally and linguistically responsive, standards-aligned core curriculum
- G3: All students and families engage in safe, wellmaintained schools that are culturally responsive and conducive to 21st century learning



SMMUSD Cycle of Inquiry





Q2 Lead Metrics/Indicators

Goal 1 & 2

- FASTbridge earlyReading (K-1) and aReading (2-5) literacy screener
- Progress Reports D/F in Math (6-12)
- Fall Interim Assessments

Goal 3

- Attendance
- Suspensions

Deep Dive Into Our Lead Data

In Goal area teams review data and identify the following:

- Greatest progress (highlight)
- Greatest need (stretch)
- Chart findings
- Prepare to share out



Goal 1a: Sam

- Goals 1-11
- Data pgs 19-25; 29-31; 32-50 (Upper ES and Secondary)

Goal 1b: Sam

- Goals 12-22
- Data pgs 26-28; 51-57 (Early Learning)

Goal 2: Freda

- Data pgs 19-25; 29-31; 32-50 (Focus on EL)
- Goal 3: Freda
 - Data pags 58-66



Deep Dive Into Our Lead Data

In Goal area teams review data and identify the following:

- Greatest progress (highlight)
- Greatest need (stretch)
- Chart findings
- Prepare to share out




Initial Findings

Highlights:

- Administered interim assessments (created by teacher teams) across most grade levels
- Have multiple sources of data to triangulate on areas of need for each grade level
- Have the ability to identify best practices across grade level and subgroups
- Number of students suspended is 39% lower than that reported last year (for the same period of time)

Areas of Need:

- Hispanic, African American, Special Education, Socio-Economically Disadvantaged and English Learner subgroups lag behind other student groups
- Controlled substance related suspensions make up 43% of suspensions



Promising Practices

- Interim Illuminate assessments/CAASPP IABs
 selected by grade level teacher teams
- For items that required hand-scoring, staff engaged in calibrating and scoring items together
- Implementation of restorative justice strategies and/or responsive classroom practices
- Revision of district policies to be more reflective of the restorative justice strategies we are developing and implementing



SANTA MONICA-MALIBU UNIFIED SCHOOL DISTRICT

LCAP Goals, Actions and Services (GAS)


Goals, Actions and Services

- Goal 1: College and Career
 - 22 actions
- Goal 2: English Learners
 - 4 actions
- Goal 3: Student and Family Engagement
 - 12 actions

Goals, Actions, Services

As teams engage in the following dialogue:

- Review current actions for respective goals
 - Discuss if identified needs per lead data are addressed in current actions
 - Provide suggestions for next steps
- Chart key point
- Prepare to share out



Next Steps

- Date: Meeting on March 14th
- Time: 4:00 6:00 pm
- Location: Board Room